



23rd March, 2024

Press Releases

Sikkim Assembly Election 2019

Analysis of Criminal Background, Financial, Education, Gender and other details of Sitting MLAs Association for Democratic Reforms

T-95, C.L. House, 2nd Floor, Near Gulmohar Commercial Complex Gautam Nagar, New Delhi-110 049

> Phone: +91-011-4165-4200 Email:adr@adrindia.org





Contents

SIKKIM ASSEMBLY ELECTION 2019	
ANALYSIS OF CRIMINAL BACKGROUND, FINANCIAL, EDUCATION, GENDER AND OTHER DETAILS OF SITTING MLAS	
SUMMARY AND HIGHLIGHTS	
SITTING MLAS WHO CHANGED POLITICAL PARTIES (AS ON 20 MARCH 2024)	
CRIMINAL BACKGROUND	
OTHER BACKGROUND DETAILS	
ANALYSIS BASED ON ASSETS	
Party Wise Crorepatis	
AVERAGE ASSETS OF MLAS: PARTY WISE ANALYSIS	
Top 10 MLAs with Highest Assets	10
10 MLAs with Lowest Assets	
TOP 10 MLAS WITH HIGH LIABILITIES	
ANALYSIS BASED ON OTHER BACKGROUND DETAILS OF MLAs	13
OVERALL EDUCATION REPORT	
Party wise Education of MLAs	14
Analysis based on age groups	
Party wise Age of MLAs	
OVERALL GENDER REPORT	
FULL ASSETS DETAILS OF SITTING MLAs	
DONATE TO ADR	20
CONTACT DETAILS	22
DISCLAIMER	22





Summary and Highlights

Association for Democratic Reforms (ADR) and **Sikkim Election Watch** have analyzed the criminal, financial and other background details of **31** out of **32** sitting MLAs. In the current assembly one seat of **Gnathang-Machong** constituency is vacant.

This analysis is based on the affidavits submitted by the candidates prior to the 2019 Assembly elections and bye elections conducted thereafter.

Sitting MLAs who changed Political Parties (as on 20 March 2024)

The list of 11 sitting MLAs who had changed their party after the 2019 assembly elections is given below:

S.No.	MLA	District	Constituency	Previous Party	Current Party	Remark
1	Dilliram Thapa	East	Upper Burtuk	SDF	ВЈР	Switched from SDF to BJP
2	Krishna Bahadur Rai	East	Chujachen	SDF	ВЈР	Switched from SDF to BJP
3	Pintso Namgyal Lepcha	North	Djongu	SDF	ВЈР	Switched from SDF to BJP
4	Ugen T. Gyatso Bhutia	South	Tumen-Lingi	SDF	ВЈР	Switched from SDF to BJP
5	Tashi Thendup Bhutia	South	Barfung	SDF	ВЈР	Switched from SDF to BJP
6	Farwanti Tamang	South	Melli	SDF	ВЈР	Switched from SDF to BJP
7	Raj Kumari Thapa	South	Rangang-Yangang	SDF	ВЈР	Switched from SDF to BJP
8	Karma Sonam Lepcha	West	Rinchenpong	SDF	ВЈР	Switched from SDF to BJP
9	Narendra Kumar Subba	West	Maneybung-Dentam	SDF	ВЈР	Switched from SDF to BJP
10	Gay Tshering Dhungel	East	Upper Tadong	SDF	Sikkim Krantikari Morcha	Switched from SDF to SKM
11	Em Prasad Sharma	East	Namcheybung	SDF	Sikkim Krantikari Morcha	Switched from SDF to SKM

Table: MLAs who changed the party after 2019 assembly elections

^{*} The list of current sitting MLAs has been updated in this report as per Sikkim Legislative Assembly website and Wikipedia.





Current Party Position in the Sikkim Legislative Assembly

Party	Total Seats
Sikkim Krantikari Morcha	19
ВЈР	11
SDF	1
Vacant	1
Total	32

Table: Current Party Position in the Sikkim Legislative Assembly



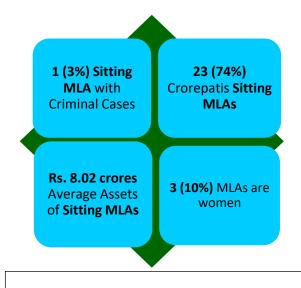


CRIMINAL BACKGROUND

• MLAs with criminal cases: Out of **31** sitting MLAs analysed, **1 (3%)** Sitting MLA has declared criminal cases against himself.

The table below details of the MLA who has declared criminal cases against himself.

S.No.	MLA Information	Brief Details of IPCs
1	Name: Prem Singh Tamang	1 charge related to Punishment for
	District: South	criminal breach of trust (IPC Section-
	Constituency: Poklok-Kamrang: Bye Election On 21-10-2019	406)
	Party: Sikkim Krantikari Morcha	2 charges related to Dishonest
	Total Cases:1	misappropriation of property (IPC
	Serious IPC:1	Section-403)
	Other IPC:2	
	Cases (Pending)No Cases Cases (Convicted)	
	1. IPC Sections - 403, 120B(2), 403,406, Other Details - Section	
	13(2)13(1)(d)(ii)of The PC Act 1988., Case No S.T.(VIG)Case.no.02 of 2009	
	(05 of 2013) , Court - The Special Judge (PC ACT) Sikkim Gangtok	
	, Punishment: - I was convicted under Section 13(2) Read With Section	
	13(1)(d)(ii)of The PC Act,1988 & Sentenced to Undergo Simple	
	Imprisonment For A Period Of One Year & To Pay A Fine Of RS 10000, For	
	The Offence Under Sec-403 IPC ,I Was Sentenced to Undergo Simple	
	Imprisonment For A Period Of One Year & For The Offence Under Sec-	
	120B(2) Read With Sec-403, 406 IPC, I Was Sentenced To Undergo Simple	
	Imprisonment For A Period Of Six Months .The Aforestated Sentences	
	Were Directed To run Concurrently., Date of Order of Conviction - 28 Dec	
	2016, Appeal Filed - Yes, Details of Appeal - An Appeal Was Preferred In	
	The High Court Of Sikkim .Gangtok & Same Was Registered As CRL. A.	
	NO.01 Of 2017. However The Conviction & Sentence Was Affirmed &	
	Upheld Vide Judgment Dated 28.06.2017, Against The Impugned Final	
	Judgment & Order Dated 28.06.2017 In CRL. A. NO. 01 Of 2017 Passed by	
	The High Court Of Sikkim At Gnagtok A Special Leave Petition Was Filed	
	Before The Supreme Court Of India Same Being Special Leave Petition	
	(Criminal) Diary No(s) 32346/2017 However The Special Leave Petition Too	
	Was Vide Order Dated 10.11.2017	



Criteria for serious criminal cases

- 1. Offence for which maximum punishment is of 5 years or more.
- 2. If an offence is non-bailable
- 3. If it is an electoral offence (for eg. IPC 171E or bribery)
- 4. Offence related to loss to exchequer
- 5. Offences that are assault, murder, kidnap, rape related
- 6. Offences that are mentioned in Representation of the People Act (Section 8)
- 7. Offences under Prevention of Corruption Act
- 8. Crimes against women.

Table: MLA with declared criminal cases





FINANCIAL BACKGROUND

- Crorepati Sitting MLAs: Out of 31 sitting MLAs analysed, 23 (74%) are crorepatis.
- Party wise crorepati Sitting MLAs: 9 (82%) out of 11 MLAs from BJP, 13 (68%) out of 19 MLAs from Sikkim Krantikari Morcha and 1 (100%) SDF MLA have declared assets valued more than Rs 1 crore.

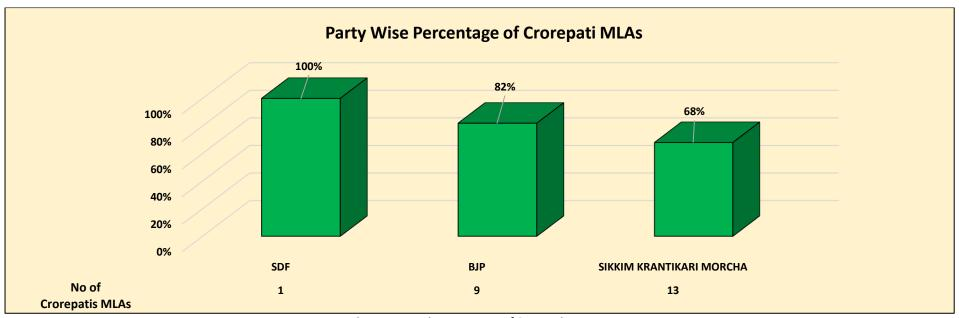


Figure: Party Wise Percentage of Crorepati MLAs

- Average assets: The average of assets per sitting MLA is Rs.8.02 crore.
- <u>Party wise average assets:</u> The average assets per MLA for **11** BJP MLAs analysed is **Rs.11.45 crores**, **19** Sikkim Krantikari Morcha MLAs analysed is **Rs.5.74 crores** and **1** SDF MLA has average assets of **Rs.13.55 crores**.





• High assets MLAs: The top three MLAs with high assets are given below:

S.No.	Name	District	Constituency	Party Name	Movable Assets (Rs)	Immovable Assets (Rs)	Total Assets (Rs)	PAN Given
1	Dilliram Thapa	East	Upper Burtuk	ВЈР	80,19,661	66,76,73,413	67,56,93,074 67 Crore+	Υ
2	Samdup Lepcha	North	Lachen Mangan	Sikkim Krantikari Morcha	6,79,40,600	16,91,75,663	23,71,16,263 23 Crore+	Y
3	Gay Tshering Dhungel	East	Upper Tadong	Sikkim Krantikari Morcha	2,14,67,800	17,83,23,272	19,97,91,072 19 Crore+	Y

Table: Top three MLAs with highest declared assets

Low assets MLAs: The details of three MLAs with the lowest assets are given below:

S.No.	Name	District	Constituency	Party Name	Movable Assets (Rs)	Immovable Assets (Rs)	Total Assets (Rs)	PAN Given
1	Yong Tshering Lepcha	East	Gangtok: Bye Election On 21-10-2019	ВЈР	1,07,425	0	1,07,425 1 Lacs+	Υ
2	Aditya Golay Tamang	West	Soreong-Chakung	Sikkim Krantikari Morcha	14,33,713	0	14,33,713 14 Lacs+	Υ
3	Raj Kumari Thapa	South	Rangang-Yangang	ВЈР	22,10,890	15,00,000	37,10,890 37 Lacs+	Υ

Table: Three MLAs with lowest declared assets

• MLAs with high liabilities: 24 MLAs have declared liabilities, and the details of the top 3 MLAs are as follows:

S.No.	Name	District	Constituency	Party Name	Total Assets (Rs)	Liabilities (Rs)	PAN Given
1	Pawan Chamling	South	Namchi-Singhithang	SDF	13,55,60,662 13 Crore+	4,78,77,458 4 Crore+	Υ
2	Samdup Lepcha	North	Lachen Mangan	Sikkim Krantikari Morcha	23,71,16,263 23 Crore+	3,35,25,370 3 Crore+	Υ
3	Narendra Kumar Subba	West	Maneybung-Dentam	ВЈР	6,12,01,484 6 Crore+	2,82,32,618 2 Crore+	Υ

Table: Top three MLAs with high liabilities





OTHER BACKGROUND DETAILS

- Education Details of MLAs: 15(48%) MLAs have declared their educational qualification to be between 5th and 12th, while 16(52%) MLAs have declared having an educational qualification of graduate or above.
- Age details of MLAs: 15 (48%) MLAs have declared their age to be between 25 and 50 years while 16 (52%) MLAs have declared their age to be between 51 and 80 years.
- Gender details of MLAs: Out of 31 MLAs analysed, 3 (10%) MLAs are women.





ANALYSIS BASED ON ASSETS

Party Wise Crorepatis

Party Name	Number of MLAs Analyzed	No of Crorepatis	Percentage of Crorepati MLAs
SIKKIM KRANTIKARI MORCHA	19	13	68%
ВЈР	11	9	82%
SDF	1	1	100%
Total	31	23	74%

Table: Party wise Crorepati MLAs

Average Assets of MLAs: Party Wise Analysis

Party Name	Number of MLAs Analyzed	Average Assets (Rs)
Sikkim Krantikari Morcha	19	Rs 5,74,35,465 ~ 5 Crore+
ВЈР	11	Rs 11,45,06,583 ~ 11 Crore+
SDF	1	Rs 13,55,60,662 ~ 13 Crore+
All Parties	31	Rs 8,02,06,675 8 Crore+

Table: Party Wise Average Assets of MLAs





Top 10 MLAs with Highest Assets

S.No.	Name	District	Constituency	Party Name	Movable Assets (Rs)	Immovable Assets (Rs)	Total Assets (Rs)	PAN Given
1	Dilliram Thapa	East	Upper Burtuk	ВЈР	80,19,661	66,76,73,413	67,56,93,074 67 Crore+	Υ
2	Samdup Lepcha	North	Lachen Mangan	Sikkim Krantikari Morcha	6,79,40,600	16,91,75,663	23,71,16,263 23 Crore+	Υ
3	Gay Tshering Dhungel	East	Upper Tadong	Sikkim Krantikari Morcha	2,14,67,800	17,83,23,272	19,97,91,072 19 Crore+	Y
4	Karma Sonam Lepcha	West	Rinchenpong	ВЈР	15,69,940	16,20,60,000	16,36,29,940 16 Crore+	Y
5	Pawan Chamling	South	Namchi-Singhithang	SDF	3,04,01,183	10,51,59,479	13,55,60,662 13 Crore+	Y
6	Ugen T. Gyatso Bhutia	South	Tumen-Lingi	ВЈР	3,62,38,476	9,32,21,701	12,94,60,177 12 Crore+	Υ
7	Arun Kumar Upreti	East	Arithang	Sikkim Krantikari Morcha	90,05,818	10,52,28,632	11,42,34,450 11 Crore+	Υ
8	Bishnu Kr Sharma	East	Rhenock	Sikkim Krantikari Morcha	1,16,55,396	8,11,93,114	9,28,48,510 9 Crore+	Y
9	Mani Kumar Sharma	East	Khamdong-Singtam	Sikkim Krantikari Morcha	1,95,69,827	7,28,88,242	9,24,58,069 9 Crore+	Y
10	Bedu Singh Panth	South	Timi-Namphing	Sikkim Krantikari Morcha	48,94,785	8,32,46,680	8,81,41,465 8 Crore+	Υ

Table: Top 10 MLAs with highest assets





10 MLAs with Lowest Assets

S.No.	Name	District	Constituency	Party Name	Movable Assets (Rs)	Immovable Assets (Rs)	Total Assets (Rs)	PAN Given
1	Yong Tshering Lepcha	East	Gangtok: Bye Election On 21-10-2019	ВЈР	1,07,425	0	1,07,425 1 Lacs+	Υ
2	Aditya Golay Tamang	West	Soreong-Chakung	Sikkim Krantikari Morcha	14,33,713	0	14,33,713 14 Lacs+	Υ
3	Raj Kumari Thapa	South	Rangang-Yangang	ВЈР	22,10,890	15,00,000	37,10,890 37 Lacs+	Υ
4	Bhim Hang Limboo	West	Yangthang	Sikkim Krantikari Morcha	8,92,263	30,73,612	39,65,875 39 Lacs+	Υ
5	Em Prasad Sharma	East	Namcheybung	Sikkim Krantikari Morcha	9,35,434	32,80,000	42,15,434 42 Lacs+	Υ
6	Kunga Nima Lepcha	East	Shyari	Sikkim Krantikari Morcha	9,58,810	53,38,987	62,97,797 62 Lacs+	Υ
7	Lall Bahadur Das	East	West Pendam	Sikkim Krantikari Morcha	3,00,325	61,41,242	64,41,567 64 Lacs+	Υ
8	Sunita Gajmer	West	Salghari-Zoom	Sikkim Krantikari Morcha	8,06,652	74,25,787	82,32,439 82 Lacs+	Υ
9	Sonam Lama	Sangha	Sangha	Sikkim Krantikari Morcha	49,22,974	77,79,627	1,27,02,601 1 Crore+	Υ
10	Mingma Norbu Sherpa	West	Daramdin	Sikkim Krantikari Morcha	14,70,645	1,52,65,316	1,67,35,961 1 Crore+	Υ

Table: 10 MLAs with lowest assets





Top 10 MLAs with High Liabilities

S.No.	Name	District	Constituency	Party Name	Total Assets (Rs)	Liabilities (Rs)	PAN Given
1	Pawan Chamling	South	Namchi-Singhithang	SDF	13,55,60,662 13 Crore+	4,78,77,458 4 Crore+	Υ
2	Samdup Lepcha	North	Lachen Mangan	Sikkim Krantikari Morcha	23,71,16,263 23 Crore+	3,35,25,370 3 Crore+	Υ
3	Narendra Kumar Subba	West	Maneybung-Dentam	ВЈР	6,12,01,484 6 Crore+	2,82,32,618 2 Crore+	Υ
4	Mani Kumar Sharma	East	Khamdong-Singtam	Sikkim Krantikari Morcha	9,24,58,069 9 Crore+	1,83,16,467 1 Crore+	Υ
5	Karma Sonam Lepcha	West	Rinchenpong	ВЈР	16,36,29,940 16 Crore+	1,34,43,179 1 Crore+	Υ
6	Prem Singh Tamang	South	Poklok-Kamrang: Bye Election On 21-10-2019	Sikkim Krantikari Morcha	3,89,28,315 3 Crore+	63,06,653 63 Lacs+	Υ
7	Sonam Tsh Venchungpa	East	Martam-Rumtek: Bye Election On 21-10- 2019	ВЈР	7,22,97,353 7 Crore+	60,92,129 60 Lacs+	Υ
8	Dilliram Thapa	East	Upper Burtuk	ВЈР	67,56,93,074 67 Crore+	37,22,141 37 Lacs+	Υ
9	Sunita Gajmer	West	Salghari-Zoom	Sikkim Krantikari Morcha	82,32,439 82 Lacs+	29,13,489 29 Lacs+	Y
10	Farwanti Tamang	South	Melli	ВЈР	1,86,28,851 1 Crore+	22,30,000 22 Lacs+	Υ

Table: Top 10 MLAs with highest declared liabilities





ANALYSIS BASED ON OTHER BACKGROUND DETAILS OF MLAS

Overall Education Report

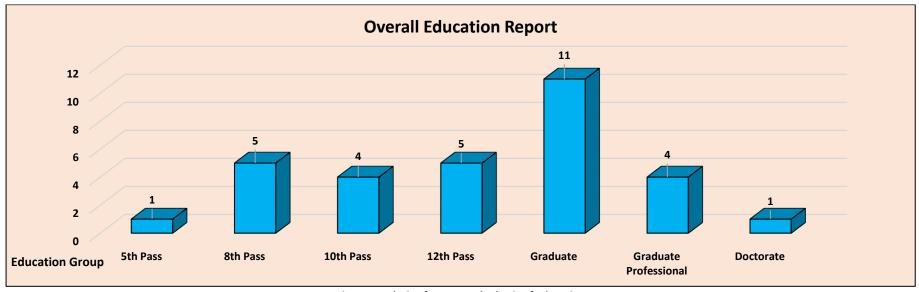


Figure: Analysis of MLAs on the basis of education

Education Group	Number of MLAs analyzed
5th Pass	1
8th Pass	5
10th Pass	4
12th Pass	5
Graduate	11
Graduate Professional	4
Doctorate	1
Total	31

Table: Analysis of MLAs on the basis of education





Party wise Education of MLAs

Party/Education Band	5th Pass	8th Pass	10th Pass	12th Pass	Graduate	Graduate Professional	Doctorate	Total number of MLAs analyzed
SIKKIM KRANTIKARI MORCHA	1	1	3	4	8	2	0	19
ВЈР	0	4	1	1	3	2	0	11
SDF	0	0	0	0	0	0	1	1
Total	1	5	4	5	11	4	1	31

Table: Party wise Education of MLAs





Analysis based on age groups

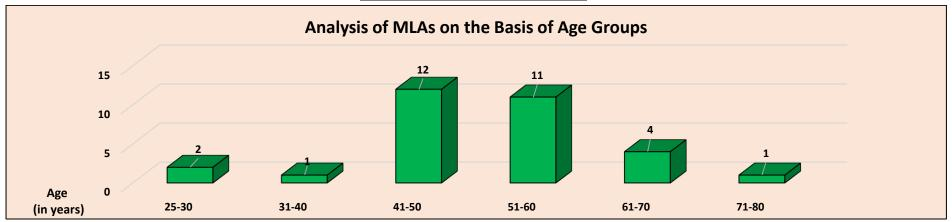


Figure: Analysis of MLAs on the basis of age groups

Age Group (In Years)	Number of MLAs Analyzed
25-30	2
31-40	1
41-50	12
51-60	11
61-70	4
71-80	1
Total	31

Table: Analysis of MLAs on the basis of age groups

Party wise Age of MLAs

Party/Age (In Years)	25-35	36-45	46-55	56-65	66-75	Total number of MLAs analyzed
Sikkim Krantikari Morcha	2	4	8	3	2	19
ВЈР	0	2	6	2	1	11
SDF	0	0	0	0	1	1
Total	2	6	14	5	4	31

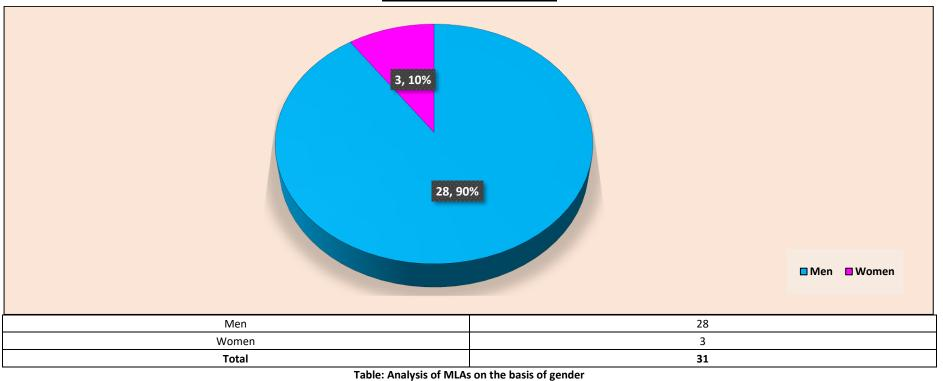
Table: Party wise Age of MLAs

Data in this Kit is presented in good faith, with an intention to inform voters. MLAs' affidavits obtained from the ECI website (www.eci.gov.in) with nomination papers is the source of this analysis. Website:-www.adrindia.org, www.myneta.info,





Overall Gender Report



Party Wise Women MLAs: The details of the number of women MLAs party wise are given below.

S.No.	Party Name	Total MLAs analyzed	Men	Women	Percentage of Women MLAs	
1	Sikkim Krantikari Morcha	19	18	1	5%	
2	ВЈР	11	9	2	18%	
3	SDF	1	1	0	0%	
	Total	31	28	3	10%	

Table: Party Wise – Women MLAs





Full Assets Details of sitting MLAs

S.No.	Name	District	Constituency	Party Name	Age of winner	Movable Assets (Rs)	Immovable Assets (Rs)	Total Assets (Rs)	PAN Given
1	Dilliram Thapa	East	Upper Burtuk	ВЈР	50	80,19,661	66,76,73,413	67,56,93,074 67 Crore+	Υ
2	Samdup Lepcha	North	Lachen Mangan	Sikkim Krantikari Morcha	55	6,79,40,600	16,91,75,663	23,71,16,263 23 Crore+	Υ
3	Gay Tshering Dhungel	East	Upper Tadong	Sikkim Krantikari Morcha	59	2,14,67,800	17,83,23,272	19,97,91,072 19 Crore+	Υ
4	Karma Sonam Lepcha	West	Rinchenpong	ВЈР	55	15,69,940	16,20,60,000	16,36,29,940 16 Crore+	Υ
5	Pawan Chamling	South	Namchi-Singhithang	SDF	68	3,04,01,183	10,51,59,479	13,55,60,662 13 Crore+	Υ
6	Ugen T. Gyatso Bhutia	South	Tumen-Lingi	ВЈР	59	3,62,38,476	9,32,21,701	12,94,60,177 12 Crore+	Υ
7	Arun Kumar Upreti	East	Arithang	Sikkim Krantikari Morcha	51	90,05,818	10,52,28,632	11,42,34,450 11 Crore+	Υ
8	Bishnu Kr Sharma	East	Rhenock	Sikkim Krantikari Morcha	64	1,16,55,396	8,11,93,114	9,28,48,510 9 Crore+	Υ
9	Mani Kumar Sharma	East	Khamdong-Singtam	Sikkim Krantikari Morcha	48	1,95,69,827	7,28,88,242	9,24,58,069 9 Crore+	Υ
10	Bedu Singh Panth	South	Timi-Namphing	Sikkim Krantikari Morcha	66	48,94,785	8,32,46,680	8,81,41,465 8 Crore+	Υ
11	Karma Loday Bhutia	North	Kabi Lungchuk	Sikkim Krantikari Morcha	54	91,98,254	7,75,32,153	8,67,30,407 8 Crore+	Υ
12	Krishna Bahadur Rai	East	Chujachen	ВЈР	70	43,67,645	7,14,50,000	7,58,17,645 7 Crore+	Υ
13	Sonam Tsh Venchungpa	East	Martam-Rumtek: Bye Election On 21-10-2019	ВЈР	47	1,14,13,775	6,08,83,578	7,22,97,353 7 Crore+	Υ
14	Narendra Kumar Subba	West	Maneybung-Dentam	ВЈР	51	1,11,79,484	5,00,22,000	6,12,01,484 6 Crore+	Υ
15	Sanjeet Kharel	South	Namthang-Rateypani	Sikkim Krantikari Morcha	42	1,37,73,663	2,69,90,220	4,07,63,883 4 Crore+	Υ
16	Prem Singh Tamang	South	Poklok-Kamrang: Bye Election On 21-10-2019	Sikkim Krantikari Morcha	51	60,72,765	3,28,55,550	3,89,28,315 3 Crore+	Υ

Data in this Kit is presented in good faith, with an intention to inform voters. MLAs' affidavits obtained from the ECI website (www.eci.gov.in) with nomination papers is the source of this analysis. Website:-www.adrindia.org, www.myneta.info,





S.No.	Name	District	Constituency	Party Name	Age of winner	Movable Assets (Rs)	Immovable Assets (Rs)	Total Assets (Rs)	PAN Given
17	Tashi Thendup Bhutia	South	Barfung	ВЈР	57	38,24,130	2,73,65,376	3,11,89,506 3 Crore+	Υ
18	Pintso Namgyal Lepcha	North	Djongu	ВЈР	44	33,76,833	2,44,59,232	2,78,36,065 2 Crore+	Υ
19	Lok Nath Sharma	West	Gyalsing-Bernyak	Sikkim Krantikari Morcha	46	18,01,035	1,91,79,378	2,09,80,413 2 Crore+	Υ
20	Sangay Lepcha	West	Yoksam-Tashiding	Sikkim Krantikari Morcha	56	16,12,249	1,76,43,359	1,92,55,608 1 Crore+	Υ
21	Farwanti Tamang	South	Melli	ВЈР	46	56,28,851	1,30,00,000	1,86,28,851 1 Crore+	Υ
22	Mingma Norbu Sherpa	West	Daramdin	Sikkim Krantikari Morcha	49	14,70,645	1,52,65,316	1,67,35,961 1 Crore+	Υ
23	Sonam Lama	Sangha	Sangha	Sikkim Krantikari Morcha	43	49,22,974	77,79,627	1,27,02,601 1 Crore+	Υ
24	Sunita Gajmer	West	Salghari-Zoom	Sikkim Krantikari Morcha	41	8,06,652	74,25,787	82,32,439 82 Lacs+	Υ
25	Lall Bahadur Das	East	West Pendam	Sikkim Krantikari Morcha	48	3,00,325	61,41,242	64,41,567 64 Lacs+	Υ
26	Kunga Nima Lepcha	East	Shyari	Sikkim Krantikari Morcha	71	9,58,810	53,38,987	62,97,797 62 Lacs+	Υ
27	Em Prasad Sharma	East	Namcheybung	Sikkim Krantikari Morcha	43	9,35,434	32,80,000	42,15,434 42 Lacs+	Υ
28	Bhim Hang Limboo	West	Yangthang	Sikkim Krantikari Morcha	30	8,92,263	30,73,612	39,65,875 39 Lacs+	Υ
29	Raj Kumari Thapa	South	Rangang-Yangang	ВЈР	39	22,10,890	15,00,000	37,10,890 37 Lacs+	Υ
30	Aditya Golay Tamang	West	Soreong-Chakung	Sikkim Krantikari Morcha	28	14,33,713	0	14,33,713 14 Lacs+	Υ
31	Yong Tshering Lepcha	East	Gangtok: Bye Election On 21-10- 2019	ВЈР	51	1,07,425	0	1,07,425 1 Lacs+	Υ

Table: Full assets Details of Sitting MLAs





Upgraded MyNeta App







Donate to ADR

We need your help to support our #MeraVoteMeraDesh campaign for upcoming State Assembly and Lok Sabha Elections. The campaign aims to eradicate corruption & criminalization in the political process, empower the voters through greater dissemination of information on the candidates and the parties.

You can contribute to us using the following QR Code or access the link on our website here.



ADR Speaks Podcast

ADR Speaks is a podcast series on issues related to electoral & political reforms. It focuses on the findings of ADR reports analysing background details of candidates, sources of political parties' income, election expenditure, Electoral Bonds etc. In these episodes, ADR breaks down key findings of its reports for simple understanding & accessibility to the general public, enabling them to make an informed choice. ADR podcast will also host discussions with experts, research scholars, public intellectuals, former election officials etc. on issues concerning India's democratic politics. Please click on the icon to access the episodes on ADR website.











To Get Information About Candidates/Parties/MPs/MLAs/Corporators/PILs in courts



Journalist Helpline no: 8010394248 Subscribe to ADR on WhatsApp for updates: 7840067840

Visit: www.myneta.info, www.adrindia.org Email: adr@adrindia.org

To contact ADR State Partners, visit: https://adrindia.org/about-adr/state-coordinators

Social Media









/myneta.info @adrspeaks /adr.new /adrspeaks /adrspeaks

https://www.linkedin.com/company/association-for-democratic-reforms/

Our Websites

www.adrindia.org

Provides detailed analytical reports of Lok Sabha, State Assemblies, local body elections & financial reports of political parties & ongoing PILs in courts

www.myneta.info

Provides full information of criminal cases, asset, liability and education details declared by candidates in the self sworn affidavits

Android Apps

Myneta: The criminal, financial, educational & other background information self declared by candidates in their affidavits during elections is now available on your mobile phones.

Election Watch Reporter: This app provides a tool to the citizens to capture violations of election related laws & the code of conduct.

Both the applications are available on Google Play Store

Office Address

Association for Democratic Reforms T-95, CL House, Second Floor, Near Gulmohar Commercial Complex, Gautam Nagar, Landmark: Green Park Metro Station (GN exit), New Delhi-110 049, Tel.: 011-41654200, Fax: 011 - 46094248

Data in this Kit is presented in good faith, with an intention to inform voters. MLAs' affidavits obtained from the ECI website (www.eci.gov.in) with nomination papers is the source of this analysis. Website:-www.adrindia.org, www.myneta.info,





Contact Details

Association for Democratic Reforms/National Election Watch/ Sikkim Election Watch

Media and Journalist Helpline

+91 80103 94248 Email: <u>adr@adrindia.org</u>

Maj.Gen. Anil Verma (Retd) Head

Association for Democratic Reforms,
National Election Watch
011 4165 4200,
+91 87997 18472
adr@adrIndia.org,
anilverma@adrindia.org

Prof Jagdeep Chhokar
IIM Ahmedabad (Retd.)
Founder Member,
Association for Democratic Reforms,

National Election Watch
jchhokar@gmail.com

Prof Trilochan Sastry IIM Bangalore Founder Member,

Association for Democratic Reforms, National Election Watch tsastry@gmail.com

DISCLAIMER

All information in this report has been taken by ADR from the website of the Election Commission of India (https://affidavit.eci.gov.in/) and all the information is available in public domain. ADR does not add or subtract any information, unless the EC changes the data. In particular, no unverified information from any other source is used. While all efforts have been made by ADR to ensure that the information is in keeping with what is available in the ECI website, in case of discrepancy between information provided by ADR through this report, anyone and that given in the ECI website, the information available on the ECI website should be treated as correct and Association for Democratic Reforms, Sikkim Election Watch and their volunteers are not responsible or liable for any direct, indirect special, or consequential damages, claims, demands, losses of any kind whatsoever, made, claimed, incurred or suffered by any party arising under or relating to the usage of data provided by ADR through this report.

It is to be noted that ADR undertakes great care and adopts utmost due diligence in analysing and dissemination of the background information of the candidates furnished by them at the time of elections from the duly self-sworn affidavits submitted with the Election Commission of India. Such information is only aimed at highlighting the growing criminality in politics, increased misuse of money in elections so as to facilitate a system of transparency, accountability and good governance and to enable voters to form an informed choice. Therefore, it is expected that anyone using this report shall undertake due care and utmost precaution while using the data provided by ADR. ADR is not responsible for any mishandling, discrepancy, inability to understand, misinterpretation or manipulation, distortion of the data in such a way so as to benefit or target a particular political party or politician or candidate.